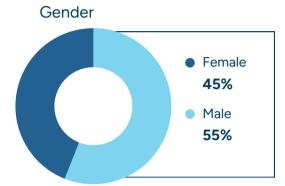
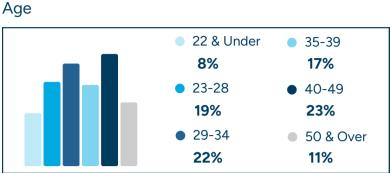


FACT SHEET Fall 2024

ENROLLMENT: 1,926

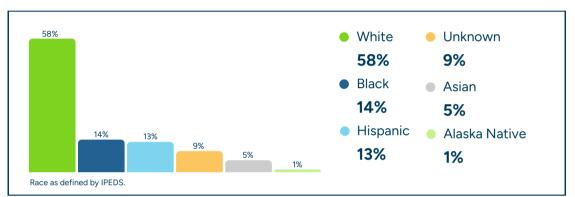
DEMOGRAPHICS







Race/Ethnicity

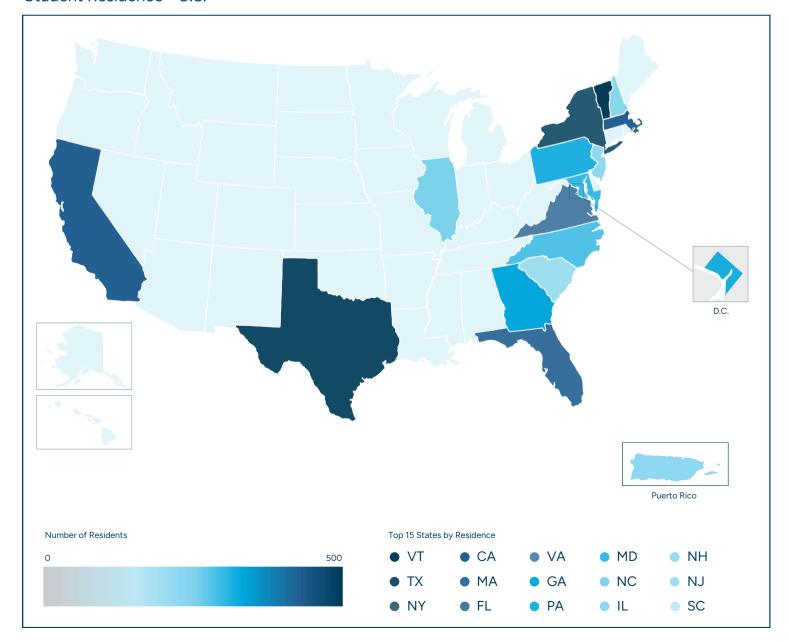


Student Retention*



^{*}A student is considered retained if one year later they are either enrolled, still active in their program but not enrolled, or have completed their program and graduated.


Student Residence - U.S.

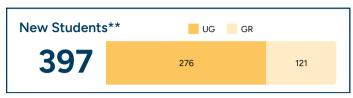


Student Residence - Canada



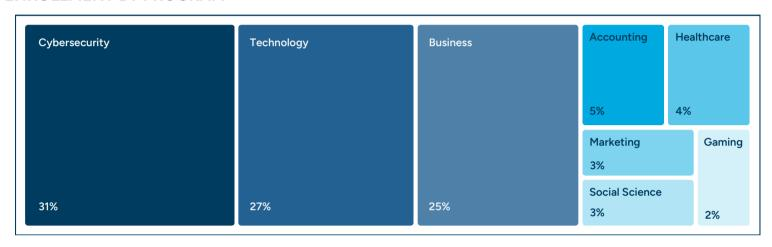
Enrollment*



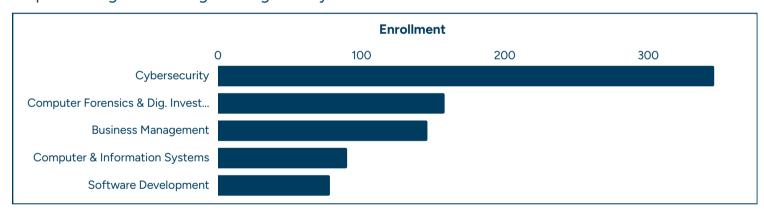


^{*}Figures represent unduplicated headcount of degree and certificate-seeking students enrolled for either the first or second term of Fall 2024.
**Includes any student who enrolls at the institution for the first time at their academic level.

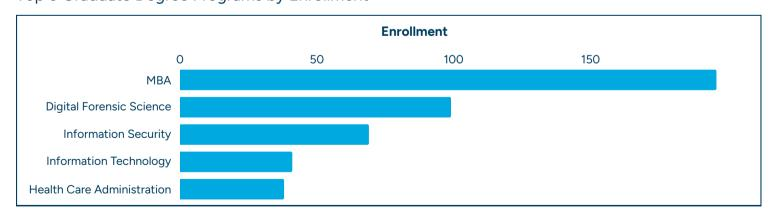
ENROLLMENT BY PROGRAM



Top 5 Undergraduate Degree Programs by Enrollment



Top 5 Graduate Degree Programs by Enrollment



Program Availability*

of Associate **Degree Programs**

of Undergraduate Certificates

of Graduate Certificates

Degree Programs

Degree Programs

^{*}Figures represent the number of programs accepting new enrollment at time of this publication (Feb. 19, 2025).